This article was downloaded by: On: 24 January 2011 Access details: Access Details: Free Access Publisher Taylor & Francis Informa Ltd Registered in England and Wales Registered Number: 1072954 Registered office: Mortimer House, 37-41 Mortimer Street, London W1T 3JH, UK



# Journal of Macromolecular Science, Part A

Publication details, including instructions for authors and subscription information: http://www.informaworld.com/smpp/title~content=t713597274

# Cationic Oligomerization and Copolymerization with Styrene of 2,3-Diphenyl-1,3-Butadiene by P-Dicumylchloride/Lewis Acid and "H<sub>2</sub>O"/Lewis Acid Systems

Gy. Ďeákª; S. Kékiª; L. Bogácsª; Cs. Bogácsª; M. Zsugaª <sup>a</sup> Department of Applied Chemistry, Kossuth Lajos University, Hungary

**To cite this Article** Deák, Gy. , Kéki, S. , Bogács, L. , Bogács, Cs. and Zsuga, M.(1996) 'Cationic Oligomerization and Copolymerization with Styrene of 2,3-Diphenyl-1,3-Butadiene by P-Dicumylchloride/Lewis Acid and "H<sub>2</sub>O"/Lewis Acid Systems', Journal of Macromolecular Science, Part A, 33: 1, 341 — 348

To link to this Article: DOI: 10.1080/10601329608020390 URL: http://dx.doi.org/10.1080/10601329608020390

# PLEASE SCROLL DOWN FOR ARTICLE

Full terms and conditions of use: http://www.informaworld.com/terms-and-conditions-of-access.pdf

This article may be used for research, teaching and private study purposes. Any substantial or systematic reproduction, re-distribution, re-selling, loan or sub-licensing, systematic supply or distribution in any form to anyone is expressly forbidden.

The publisher does not give any warranty express or implied or make any representation that the contents will be complete or accurate or up to date. The accuracy of any instructions, formulae and drug doses should be independently verified with primary sources. The publisher shall not be liable for any loss, actions, claims, proceedings, demand or costs or damages whatsoever or howsoever caused arising directly or indirectly in connection with or arising out of the use of this material.

# CATIONIC OLIGOMERIZATION AND COPOLYMERIZATION WITH STYRENE OF 2,3-DIPHENYL-1,3-BUTADIENE BY p-DICUMYLCHLORIDE/LEWIS ACID AND "H<sub>2</sub>O"/LEWIS ACID SYSTEMS

Gy. Deák, S. Kéki, L. Bogács, Cs. Bogács, and M. Zsuga\*

Department of Applied Chemistry, Kossuth Lajos University Debrecen 10, Hungary H-4010

### ABSTRACT

Homo and copolymerization with styrene of 2,3-diphenyl-1,3-butadiene (DPBD) were investigated in the presence of a variety of Lewis acids (LA) such as TiCl<sub>4</sub>, BCl<sub>3</sub>, AlCl<sub>3</sub>, and SnCl<sub>4</sub>. In the presence of "H<sub>2</sub>O" and 1,4-bis(2-chloro-2-propyl)benzene (p-dicumylchloride, p-DCC) initiators predominantly "unimers" and dimers are formed. The copolymerization of DPBD with styrene was achieved with the DPBD/Sty/p-DCC/Pyridine/TiCl<sub>4</sub> system. Pure copolymer was obtained by fractional precipitation. The composition of the copolymer was determined by <sup>1</sup>H-NMR spectroscopy.

# INTRODUCTION

In the course of our studies on cationic olefin polymerization [1, 2] we became interested in exploring the cationic polymerization of DPBD to obtain irregular structural units in a polystyrene chain deliberately. A thorough literature

search yielded some data [3] on cationic polymerization of DPBD, and no data for the cationic copolymerization of styrene and DPBD.

Similar dienes, e.g., 2,3-dimethyl-1,3-butadiene, have been reported to be "poisoninous" in cationic polymerizations [4]. The free radical homopolymerization of DPBD gave after reduction exclusively head-to-head polystyrene [5]. A free radical copolymerization, was also successful [6]. Against this background our purpose was to investigate the cationic homo- and copolymerization of DPBD in the presence various Lewis acids.

# MATERIALS

p-DCC was prepared from 1,4-bis(2-hydroxy-2-propyl) benzene in  $CH_2Cl_2$  as described earlier [1]. Methylcyclohexane (MCH) (Aldrich) was distilled over  $CaH_2$  and  $CH_2Cl_2$  (Aldrich) was distilled over  $P_4O_{10}$ . Styrene was extracted with sodium hydroxide solution, washed with water, dried over  $CaH_2$ , and distilled under reduced pressure prior to use. Pyridine (Reanal) was distilled over potassium hydroxide. TiCl<sub>4</sub> (Merck) and SnCl<sub>4</sub> (Reanal) were distilled under a nitrogen atmosphere. DPBD (Fluka), AlCl<sub>3</sub> (Ferak, Berlin), BCl<sub>3</sub> (Merck) and methanol (Reanal) were used as received.

#### METHODS

Synthesis of homopolymer: The polymerization was carried out in a 50 mL testtube in a dry-box, at -80 °C under a dry nitrogen atmosphere. 5 x  $10^{-5}$  mole (0.0, 155 g) p-DCC, and 1.2 x  $10^{-3}$  mole (0.25 g) DPBD were dissolved in CH<sub>2</sub>·Cl<sub>2</sub>. The volume of the solution was 10 mL. The polymerization was started by adding 1.5 x  $10^{-3}$  mole coinitiator (see Table 1) to the charges. The polymerization was terminated with 2 ml of prechilled methanol after 120 minutes.

Synthesis of copolymer:  $5 \ge 10^{-5}$  mole (0.01155 g) p-DCC, the two monomers (see Table 2) and  $1.0 \ge 10^{-4}$  mole (0.008 ml) pyridine were dissolved in a mixture

# Table 1

Conditions and results of polymerization of DPBD (  $[p-DCC]=5x10^{-5}$  mole;  $[coinitiator]=1.5x10^{-3}$  mole;  $[DPBD]=1.2x10^{-3}$  mole

T = -80 °C; t = 2 hours;  $CH_2Cl_2$ )

Initiator	Coinitiator	Conv. %	Remarks and results	
"H <sub>2</sub> O"	TiCl₄	74	only oligomers	
"H <sub>2</sub> O"	BCl <sub>3</sub>	7	oligomers and traces of polymers	
"H <sub>2</sub> O"	AlCl <sub>3</sub>	50	only oligomers	
"H <sub>2</sub> O"	SnCl <sub>4</sub>	<1	no polymerization	
p-DCC	TiCl₄	69	only oligomers	
p-DCC	BCl <sub>3</sub>	27	oligomers and traces of polymers	
p-DCC	AlCl <sub>3</sub>	74	only oligomers	
p-DCC	SnCl <sub>4</sub>	79	oligomers and traces of polymers	

of methylcyclohexane/CH<sub>2</sub>Cl<sub>2</sub> (60/40 v/v). The volume of the solution was 25 mL. The polymerization was started by adding  $1.0 \times 10^{-3}$  mole (0.43 ml) TiCl<sub>4</sub> at -80 °C and was stopped with 2 mL of prechilled methanol after 120 mins. Polymers were purified by precipitation with methanol.

*Characterization methods:* Size-Exclusion Chromatography (SEC) and <sup>1</sup>H-NMR measurements have been published earlier [1]. A series of polystyrene standards were used for the calibration of SEC.

### **RESULTS AND DISCUSSION**

# Homopolymerization

Initiation of homopolymerization of DPBD was carried out in the presence of a variety of Lewis acids. Results and conditions are summarized in Table 1.

A comparison of conversions obtained in the presence of "H<sub>2</sub>()"/LA and p-DCC/LA initiating systems shows a significant increase in conversion, indicating the initiating activity of p-DCC. In the presence of TiCl<sub>4</sub> and AlCl<sub>3</sub> only low molecular mass oligomers are formed. According to our SEC results (We calculated the  $M_n$  values from SEC traces using a series of polystyrene standards.), the highest degree of polymerization is 2. The amount of polymer formed with "H<sub>2</sub>O"/BCl<sub>3</sub>, p-DCC/BCl<sub>3</sub> and p-DCC/SnCl<sub>4</sub> are detectable only by SEC. The major products in these cases are "unimers", i.e., the reaction product between the initiator and the first monomer unit, and dimer. Figure 1. shows the representative SEC traces.

The SEC trace indicates that after ion generation one monomer unit is incorporated. After ionization of the second initiator site, reaction with the second monomer yields dimer. The dimer is unable to propagate. A possible explanation for this behavior may be that after the first crossover, the cumyl cation is transformed to a highly stabilized carbenium ion (Scheme 1, I stands for the initiator moiety).

We cannot exclude the possibility of intramolecular alkylation/deprotonation resulting in indenyl skeleton formation, a frequent process in cationic polymerization of styrene and its derivatives [4] (Scheme 2).

#### Copolymerization with styrene

The copolymerization experiments we designed to show whether the highly stabilized chain end is capable for crossover with a more reactive second monomer. The model was the DPBD/Styrene system. Conditions are summarized in Table 2.

No copolymers formed in the presence of  $BCl_3$  coinitiator. A mixture of copolymers and oligomers were obtained with the p-DCC/pyridine/TiCl<sub>4</sub> initiating system.(Figure 2).

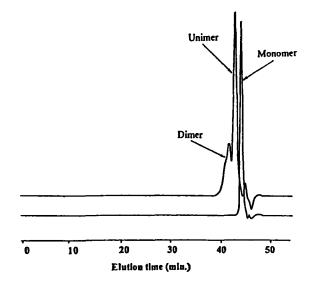
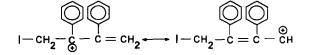
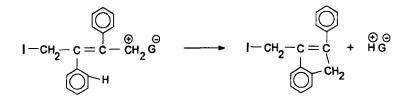


Figure 1. The SEC traces of oligomers obtained by p-DCC/TiCl<sub>4</sub> initiating system(The calibration was made by a series of polystyrene standards)



Scheme 1



Scheme 2

Intramolecular ring formation

# Table 2

Conditions for the Copolymerization of DPBD with Styrene ([p-DCC] =  $5 \times 10^{-5}$  mole; [TiCl<sub>4</sub>] =  $1 \times 10^{-3}$  mole; [Pyridine] =  $1 \times 10^{-4}$  mole CH<sub>2</sub>Cl<sub>2</sub> : MCH = 2:3, T = -80 °C, t = 2 hours, Pyridine was used to obtain living polymerization of styrene [7].)

DF	DPBD		Styrene		Conversion
g	mmole	g	mmole	mole/mole	%
0.05	0.242	0.45	4.321	0.056	100
0.10	0.485	0.40	3.841	0.13	100
0.25	1.212	0.25	2.400	0.51	88
0.35	1.697	0.15	1.440	1.18	83
0.45	2.181	0.05	0.480	4.54	75

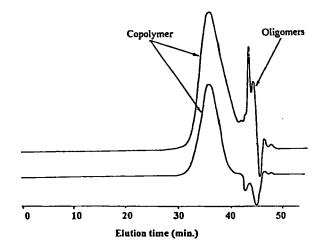


Figure 2. Representative SEC traces of the crude and fractionated pure copolymer (Conditions are in Table 2, second row)

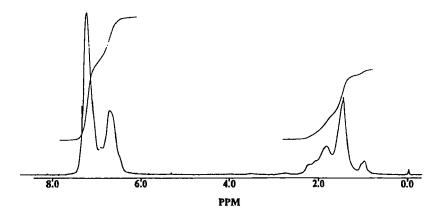


Figure 3. <sup>1</sup>H-NMR spectrum of copolymer

Because of the large difference in molecular mass of oligomers and polymers, we were able to separate the polymers of higher molar mass from the oligomers by fractional precipitation. (The crude polymer was dissolved in dichloromethane and precipitated by methanol.) In this way 5.7 percent of pure copolymer was obtained (Fig. 2.). From the <sup>1</sup>H-NMR spectrum (Fig. 3.) of the copolymer, we calculated the ratio of monomers in the pure copolymer as follows:

$$\frac{I_{arom}}{I_{aliph}} = \frac{5*N_{St} + 10*N_{DPBD} + 4}{3*N_{St} + 4*N_{DPBD} + 12}$$

where  $I_{arom}$  = integration value of aromatic protons,  $I_{aliph}$  = integration value of aliphatic protons,  $N_{St}$  = number of styrene units,  $N_{DPBD}$  = number of DPBD units, 4 = number of aromatic protons of initiator moiety, 12 = number of aliphatic protons of initiator moiety

According to this equation-system, and considering  $M_n=3900$  g/mole and  $I_{arom}/I_{aliph}=1.75$  (MWD=1.63), the copolymer contains 20.5 styrene and 7.4 DPBD units. The <sup>1</sup>H-NMR spectrum shows no olefinic protons within

the experimental error, indicating a regular 1,4 enchainment of DPBD after the crossover. Thus, the structure of the copolymer is as follows:

# ACKNOWLEDGMENT

This work was supported by the Hungarian National Science Foundation (OTKA) No. 1007456 and the Deutsche Forschungsgemeinschaft No. PLZ 64289.

## REFERENCES

- [1] Gy. Deák, M. Zsuga and T. Kelen, Polymer Bulletin, 29, 239, (1992).
- [2] T. Pernecker, Gy. Deák, and J. P. Kennedy, Polym. Prep. 36(2) 243 (1995).
- [3] R. Asami, K. Hasegawa, Polym J., 8(1), 53 (1976).
- [4] J. P. Kennedy and E. Marechal, "Carbocationic Polymerization", Wiley-Interscience, New York, 196, (1981).
- [5] E. Földes, Gy. Deák, F. Tüdős and O. Vogl, Eur. Polym. J. 29(2/3) 321 (1993).
- [6] D. Braun, personal communication.
- [7] S. Kéki, L. Bogács, Cs. Bogács and M. Zsuga, J. Appl. Polym. Sci., submitted for publication.